
# CALLAWAY 72 & CALLAWAY 50

DIRECT VENT GAS FIREPLACES







### **Decorative Surrounds**

Sizes shown below: Callaway 72 / Callaway 50

Black




78-1/8" / 56-1/8"

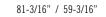


**Rectangle Surround (1 Piece)** *Available in Black* 



**Rectangle Surround (4 Piece)** *Brushed Stainless* 









Vintage Bronze



22-7/8" 21-1/4"



**Gallery Surround** Black

81-3/16" / 59-3/16"




**Forged Surround** Weathered Charcoal

87"/65"



**Gallery Surround** Brushed Stainless



Media & Refractory Options



Rock Accent Media Kit with Black Glass refractory, Reflective Midnight Crushed Glass burner media, and a Black Sand perimeter



Beach Accent Kit with Legestone refractory, Lava Rock media, and a Vermiculite perimeter



Traditional Log Set with Chicago Brick refractory, Reflective Copper Crushed Glass burner media, and a Lava Rock perimeter



Traditional Log set with with Black Reflective Glass refractory, Reflective Midnight Crushed Glass burner media, and Black Glass perimeter



### **Burner & Optional Perimeter Media**



**Reflective Midnight Crushed Glass** Burner & Perimeter Media



**Reflective Copper** Crushed Glass Burner & Perimeter Media



Vermiculite Perimeter Media



Black Sand Perimeter Media



Lava Rock Burner & Perimeter Media



Black Glass Panel Perimeter Media

### **Burn Videos**





Callaway 50

Rock Accent Kit

Callaway 72 Rock Accent Kit



Callaway 72

Birch Log





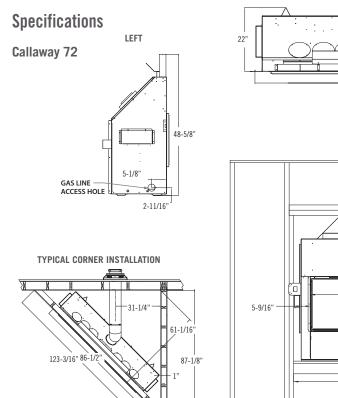
Callaway 72 Beach Accent Kit

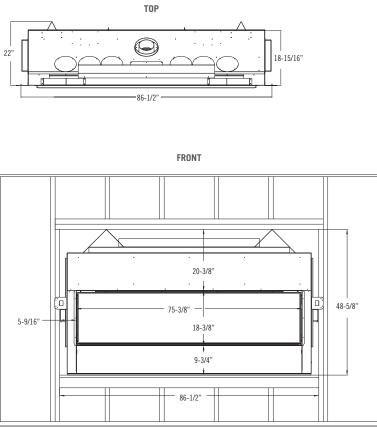
Callaway 50 Traditional Log Kit

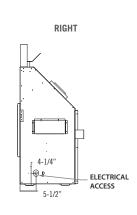


Callaway 50 Beach Accent Kit









### Clearances | Without Komfort Zone Kit

Model	Callaway 50	Callaway 72	
From appliance top stand-off brackets	3-1/2"	0"	
From appliance left & right stand-off brackets	0"	0"	
From appliance back stand-off brackets	0"	0"	
From appliance corners	3"	1"	
From appliance front	36"	36"	
Appliance sides to adjacent sidewall	3"	6"	
Fireplace finishing edge to 3/4" trim	18"	16-1/2"	
Mantle 6" deep from fireplace finishing edge	21-1/2"	20"	
Mantle 6" deep from fireplace enclosure floor	48"	48-1/4"	
Minimum height of fireplace enclosure	48"	79-1/4"	

### Clearances | With Komfort Zone Kit

Model	Callaway 50	Callaway 72
Fireplace finishing edge to 3/4" trim	0"	0"
Mantel 6" deep from fireplace finishing edge	0"	0"
Mantel 6" deep from fireplace enclosure floor	26-1/2"	28-1/8"

### **Heat Distribution Kit**

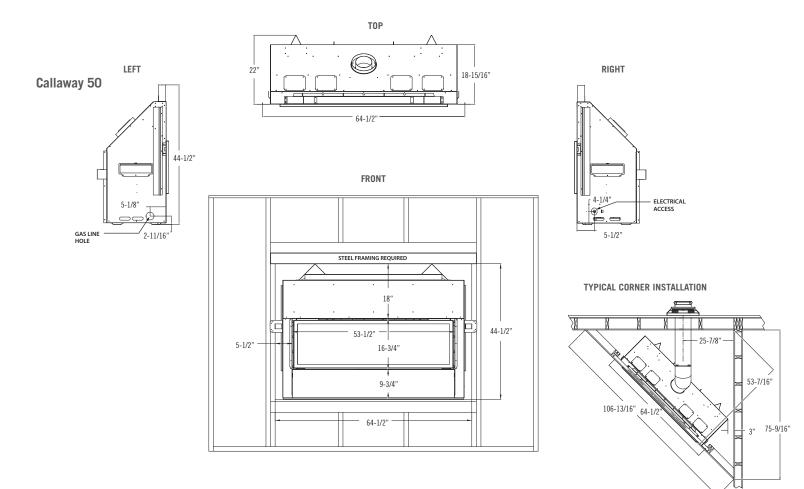
Model	Callaway 50	Callaway 72
Komfort Zone Kit	Optional	Optional
Powervent	N/A	Optional
Vented Cavity	N/A	Optional
Transfer Kits	N/A	Optional

Model	Callaway 50	Callaway 72
Height	39"	40-3/4"
Width	59-1/2"	81-1/2"
Depth	18-15/16"	22"
Weight	293 lbs	410 lbs
Viewing Area	49-7/8" x 13-3/8"	72-7/8" x 15-3/4"
BTU NG High / Low	35,500 / 18,500	49,500 / 25,000
BTU LP High / Low	35,000 / 18,000	49,000 / 24,500
ENERGUIDE P.4	73.49% / 72.74%	73.77% / 73.57%
Steady State NG/LP	72.59% / 70.49%	75.91% / 75.92%
AFUE%: NG/LP	66.50% / 63.97%	74.77% / 74.66%
Valve System	IPI	IPI
Optional Media Options	Traditional Logs, Beach Accent Kit, Rock Accent Kit	Traditional Logs, Beach Accent Kit, Rock Accent Kit, Birch Logs
Optional Refractory	Black Glass, Chicago Brick, Ledgestone	Black Glass, Chicago Brick, Ledgestone
Ceramic Glass	Standard	Standard
Burner Media (Required)	Reflective Crushed Glass, Lava Rock	Reflective Crushed Glass, Lava Rock
Optional Perimeter Media	Reflective Crushed Glass, Lava Rock, Black Sand, Vermiculite, Black Glass Panel	Reflective Crushed Glass, Lava Rock, Black Sand, Vermiculite, Black Glass Panel
Fan Kit	Optional	Optional
Screen Front	Included	Included
Light Kit	Standard	Standard

Features, Options & Specifications are subject to change.

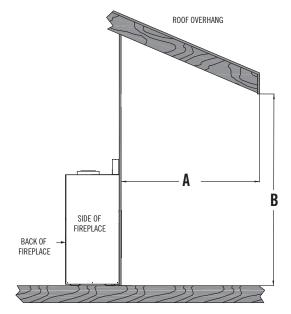
### Each unit factory tested

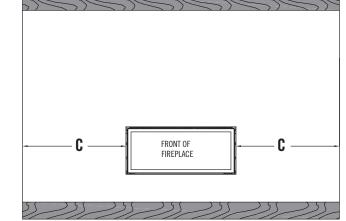
Refer to the installation manuals for complete installation & venting requirements. See additional mantel clearance configurations in the installation manual.



### **Outdoor Covered Fireplace Install**

- Fireplace operation is approved from 40 degrees F to 110 degrees F
- All wiring connections shall be in accordance with outdoor requirements of NECA NFPA 70
- All clearances and requirements in your appliance manual must be adhered to





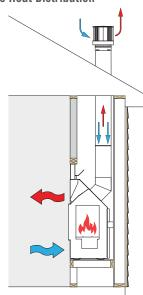
The overhang (A) must be a minimum of 1/2 or greater of the roofline elevation (B) above the base of the fireplace.

The width of the overhang to each side of the appliance (C) must be a minimum of 1/2 or greater of the roofline elevation (B) above the base of the fireplace.

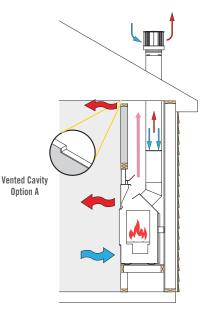
**EXAMPLE:** If roofline (B) is 10 ft. about the base of the fireplace, the overhang (A) must be 5 ft. or greater. The width of the overhang to EACH side of the fireplace (C) must be 5 ft. or greater.

### Kozy 'Heat Distribution'

### **Direct Vent No Heat Distribution**



### **Vented Cavity**



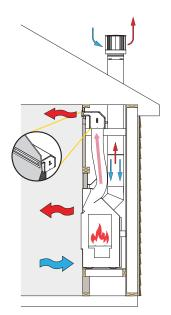
### Callaway 72 Only

**Interior Transfer Kit** 

Callaway 72 offers the option to leave a minimum sized opening in the fireplace cavity. This installation option allows for combustible facing materials (shiplap, barn wood), heat reduction for a TV above the fireplace, and the ability to bring a 6" mantle down to the 3/4" finishing edge of the fireplace. See installation manual for complete details and requirements.

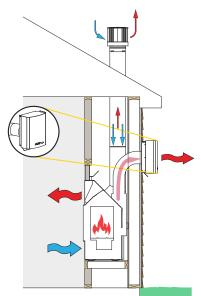
#### Fireplace brochures are for advertising purposes only. Refer to the specific fireplace manual for installation.

**Komfort Zone Kit** 



This kit requires (4) 5" aluminum flex pipes for the Callaway 50 & (6) 6" aluminum flex pipes for the Callaway 72, to be ran into a plenum that can be installed above the fireplace and divert a large portion of radiant heat. This installation option allows for combustible facing materials (shiplap, barn wood), heat reduction for a TV above the fireplace, and the ability to bring a 6" mantle down to the 3/4" finishing edge of the fireplace. See installation manual for complete details and requirements.

### **Exterior Transfer Kit**



### Callaway 72 Only

The exterior heat transfer kit allows you to transfer heat directly outside. Up to 80% heat diffusion (2 kits) - 3' Min. - 25' Max. with variable speed control included

In order to continually provide the highest quality product available, features/options, specifications & dimensions are subject to change. Refer to the unit installation manual for complete installation instructions. Installation must conform with local building codes. In some regions it may be possible that this appliance qualifies for an energy rebate. See your local dealer for details regarding promotions and qualifications.

4-19

Manufactured by Hussong Mfg. Co., Inc. 204 Industrial Park Drive, Lakefield, MN 56150 Phone 1-800-253-4904 www.kozyheat.com





Callaway 72 Only

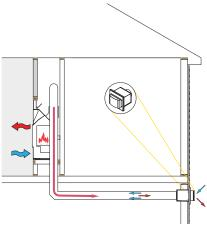


Transfer heat from the fireplace directly to other rooms in the

home with an interior heat transfer kit. Allows up to 25% Heat

Distribution (2 kits) - 3' Min. - 25' Max.

**Power Vent** 



Callaway 72 Only

The Callaway 72 has been approved for horizontal power vent applications. See installation manual for complete details and requirements.

- 6-5/8" x 4" Venting
- 100' Max. Run (60' Vertical/ 60'Horizontal Run Max.)
- 8' Max Vertical Drop Allowed
- Max. 8 90° Elbows (or up to 16 45° Elbows)
- Kozy Power Vent (KPV) System.
- Wiring Harness Required and Sold Separately

For complete information on the Kozy Heat product line, please contact us at:

FOR CALIFORNIA RESIDENTS ONLY ▲ California Proposition 65 Warning

WARNING: This product can expose you to chemicals including Carbon Monoxide, that is an externally vented by-product of fuel combustion, which is [are] known to the State of California to cause birth defects or other reproductive harm. For more information, visit www.P65Warnings.ca.gov.